Wisconsin Perinatal Health Inequities JULY 2022



INEQUITIES BY THE NUMBERS

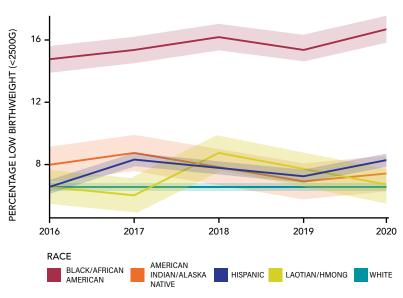
In Wisconsin, pregnancy-related infant and maternal deaths and complications disproportionately affect women of color. Improving accessibility and afford ability of care, ensuring continuous quality care, and challenging the ways that systemic oppression influences health factors and outcomes is essential to closing perinatal inequities in our state.

Significantly Higher Rates of Low Birthweight Among Babies Born to Black Women

The percentage of babies born at a low birthweight (less than 5 pounds, 8 ounces) has remained relatively static or increased for all infants from 2016-2020. However, it is clear the percentage of babies born to Black women at low birthweights is significantly higher than that of babies born to any other race. We know this because the 95% confidence interval for the average low birthweight percentage of babies born to Black women does not intersect with the confidence intervals of other groups' averages. In 2020, 16.8% of babies born to Black women in Wisconsin were born at a low birthweight.¹

Wisconsin Low Birthweight Percentages

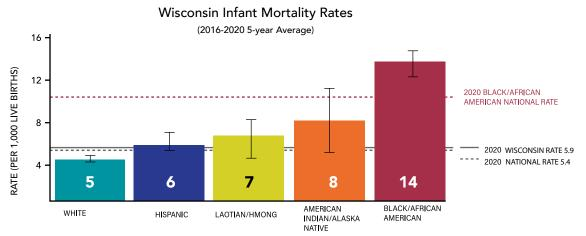
Shaded areas surrounding lines indicate 95% confidence intervals.



Source: WISH (2016-2020), Low Birthweight Module, Wisconsin DHS

Black Infant Mortality Rate in Wisconsin Exceeds National Average

Nationwide, black infant mortality is **2X** the national rate. In Wisconsin, the gap is greater: babies born to Black women die at a rate more than **3X** higher than babies born to White women. This is significantly higher than the national average infant mortality rate for babies born to Black women.⁴

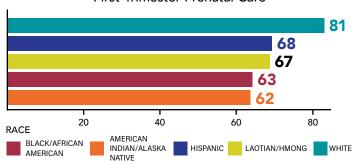


The COVID-19 pandemic widened racial disparities in infant mortality rate; the rate for Black and Hispanic women was higher than previous years. Further, only babies born to White women had an average rate lower than the national rate from 2018-2020.

Source: WISH (2018-2020), Infant Mortality Module, Wisconsin DHS.

POVERTY AND OTHER FACTORS LIMIT ACCESS TO PRENATAL CARE

Percent of Mothers Who Received First-Trimester Prenatal Care



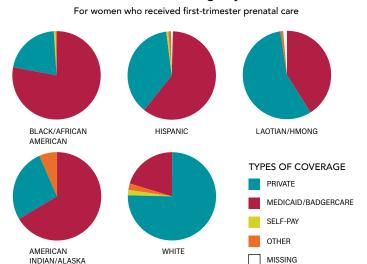
Source: WISH (2020), Prenatal Care Module, Wisconsin DHS.

Access to Prenatal Care Correlates with Healthy Birthweight & Low Infant Mortality

Babies of women who have not received prenatal care are **3X** more likely to be born at low birthweights and **5X** more likely to die than babies born to women who received prenatal care.⁶

Prenatal Care Accessibility

Birth Care Coverage by Race



Low counts (< 5 people) have been suppressed to protect confidentiality, which is why some groups are missing percentages for certain payment methods. Source: WISH (2020), Prenatal Care Module, DHS.

Poverty–along with medical racism, provider bias, inconsistent healthcare coverage, and lack of proximity and transportation to services–make access to prenatal care more challenging.8

In Wisconsin in 2020, 85.9% of women covered by private insurance received first-trimester prenatal care, compared to just 66.9% of women covered under Medicaid/BadgerCare.9 Many uninsured women are not eligible for Medicaid before pregnancy. This may in part account for delayed access to care and services after they are enrolled. 10,11

Wealth inequities disproportionately affect women of color, potentially pushing them out of the market for private health insurance.¹² We recommend conducting further analysis to explore whether women in Wisconsin who are eligible for Medicaid during pregnancy experience delayed access to prenatal care compared to women eligible for private insurance.

Breaking Down Underserved Groups

Pregnant women who were either disadvantaged or outside of the normal birthing age were less likely to receive prenatal care during the first trimester. ⁷

WOMEN LESS LIKELY TO RECEIVE CARE INCLUDE:

Have a high school/GED • equivalent degree or less

Unmarried •

Younger than 24 years old or older than 45 years old



- Enrolled in Special Supplemental Nutrition Program for Women, Infants, and Children (WIC)*
 - Immigrated to the U.S. from another country

*WIC offers nutrition screening, supplemental food, assistance with breastfeeding, and referrals to doctors, dentists, and programs like FoodShare or BadgerCare.

<u>Learn more about how WIC can help.</u>

AN EQUITABLE APPROACH FOR BETTER HEALTH OUTCOMES

Healthy Equity Strategies Examine & Remove Structural Barriers to Health

A health equity framework posits that everyone has a fair and just opportunity to be healthier. This means removing structural barriers to health—such as poverty and discrimination—which largely determine access to fair-paying jobs, quality education and housing, safe environments, and healthcare.¹³

Systems that perpetuate racism, sexism, classism, and colonization restrict access to basic resources that support the well-being of communities.

Social Factors—Access to quality education, incarceration, immigration status, generational and acute/ chronic trauma

Physical Environment—Transportation, access to stable housing, proximity to clinics or services, access to safe water and sanitation, gentrification, and history of redlining

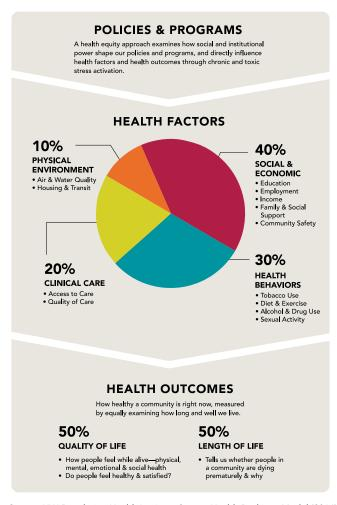
Economic Factors—Opportunity for employment at a living wage, access to affordable childcare, access to affordable healthcare insurance or subsidized coverage

Systemic Factors—Medical racism and provider bias, interrupted or inconsistent healthcare coverage, access to dental care, access to culturally competent care

The Birth Equity Act proposed in the state of Wisconsin and the Build Back Better Act proposed federally are relevant examples of how a health equity framework can be applied at the legislative level to improve perinatal outcomes.

FIG A INCOME INEQUALITY Ratio of household income at the 80th percentile (lower) FIG B INFANT MORTALITY RATE per 1,000 live births FIG B INFANT MORTALITY RATE per 1,000 live births

FIG A Source: U.S. Census Bureau American Community Survey (2016-2020), <u>B19080</u>: Household Income Quintile Upper Limits.
FIG B No data is available for Florence County (shaded gray). Source: WISH (2016-2020), <u>Infant Mortality Module</u>, Wisconsin DHS.



Source: UW-Population Health Institute County <u>Health Rankings Model</u> (2014)

Using a Health Equity Approach

Comparing county-level health outcomes and social/economic factors shows which communities are impacted most by existing policy and healthcare systems. A health equity framework posits that we can use these indicators to inform our community activism and the distribution of needed resources.

For example, counties with greater income inequality (see FIG A) are generally the same counties with higher infant mortality rates (see FIG B). It is important to note that counties on which Indigenous reservations and tribal lands are located—including Forest, Menominee, Ashland, and Sawyer County—experience the highest income inequality ratios and infant mortality rates.

For further exploration of county-level correlation of social and economic factors with health outcomes, visit womenscouncil.wi.gov/Pages/healthequity.aspx

Learn More*

Robert Wood Johnson Foundation, <u>Defining Health Equity</u>
University of Wisconsin-Madison Population Health Institute, <u>Health Equity Training Modules</u>
Black Mamas Matter Alliance, <u>Resources</u> (National)
<u>Foundation for Black Women's Wellness</u> (Madison, WI)
<u>Wisconsin Alliance for Women's Health</u> (Madison, WI)

NOTES ABOUT THIS SURVEY

SOURCES

- Wisconsin Interactive Statistics on Health (WISH) Query System. (2016-2020). Percent low birthweight [Low birthweight module]. Wisconsin Department of Health Services (DHS). https://www.dhs.wisconsin.gov/wish/lbw/index.htm
- Ely, D.M. and Driscoll, A.K. (2020). Infant mortality in the United States, 2018. National Vital Statistics Reports, 69(7), 1-17. https://www.cdc.gov/nchs/data/nvsr/nvsr69/NVSR-69-7-508.pdf
- Kaiser Family Foundation (KFF). (2020). Infant mortality by race/ethnicity: 2018. KFF. https://www.kff.org/other/stateindicator/infant-mortality-rate-by-race-ethnic-ity/
- WISH. (2018-2020). Infant mortality rate (<365 days) per 1,000 live births [Infant mortality module]. Wisconsin DHS. https://www.dhs.wisconsin.gov/wish/infant-mortality/index.htm
- WISH. (2020). Percent of Births to Mothers Who Received First-Trimester Prenatal Care [Prenatal care module]. DHS. https://www.dhs.wisconsin.gov/wish/prenatal-care/index.htm
- Office on Women's Health. (2019). Prenatal care. Office of the Assistant Secretary for Health at the U.S. Department of Health and Human Services. https://www. womenshealth.gov/a-z-topics/prenatal-care
- WISH, (2016-2020), Prenatal care module, DHS. These estimates account for 95% confidence intervals. For data tables, figures, or results from tests for significant differences between groups, contact the Wisconsin Women's Council.

ACKNOWLEDGEMENTS

The authors thank State Health Officer and Administrator Paula Tran and her team members at the Wisconsin Department of Health Services, Wisconsin Alliance for Women's Health Health Equity Policy Director Katrina Morrison, and Wisconsin Women's Council member and Board-Certified Family Nurse Practitioner Dr. Rosalyn McFarland for their insights on earlier drafts of this fact sheet.

The State of Wisconsin and the Women's Council do not evaluate, recommend, or endorse organizations included in any list of resources or experts. Inclusion in such a list does not constitute an endorsement of an organization or its products, nor should exclusion constitute disapproval. Statements of fact and opinion are made on the responsibility of the authors alone and do not necessarily represent the views of organizations or individuals listed in documents or acknowledgements. No endorsement by such organizations or individuals is given or implied.

- 8. Salm Ward, T. C., Mazul, M., Ngui, E. M., Bridgewater, F. D., & Harley, A. E. (2013). "You learn to go last": perceptions of prenatal care experiences among African-American women with limited incomes. *Maternal and child health journal*, 17(10), 1753-1759.
- 9. WISH, (2020), Prenatal care module, DHS.
- Johnston, E. M., McMorrow, S., Alvarez Caraveo, C., & Dubay, L. (2021). Post-ACA, More Than One-Third Of Women With Prenatal Medicaid Remained Uninsured Before Or After Pregnancy: Study examines insurance coverage and access to care before, during, and after pregnancy for women with prenatal Medicaid coverage. Health Affairs, 40(4), 571-578.
- Solomon, J. (2021, Jul 26). Closing the coverage gap would improve Black maternal health. Center on Budget and Policy Priorities. https://www.cbpp. org/research/health/closing-the-coverage-gap-would-improve-black-maternal-health#_ftn19
- 12. The Foundation for Black Women's Wellness (FFBWW). (2019, Feb 28). Saving our babies: Advancing Black maternal, child & family well-being in Dane County to improve birth outcomes. FFBWW. p. 18 & 28. https://www.ffbww.org/saving-our-babies
- Braveman, P., Arkin, E., Orleans, T., Proctor, D., Plough, A. (2017). What is health equity? And what difference does a definition make? Robert Wood Johnson Foundation. https://nccdh.ca/resources/entry/what-is-health-equity-and-whatdifference-does-a-definition-make

DISCLAIMER

Data contained in Women's Council publications and other work products have been produced and processed with data, methods and sources believed to be reliable. This information has been gathered from a variety of sources. The State of Wisconsin and the Women's Council provide this information on an "as is" basis. All warranties of any kind, express or implied, including but not limited to fitness for a particular purpose, freedom from contamination by computer viruses and noninfringement of proprietary rights are disclaimed. Statistics and analyses provided represent a point in time and subject to change. It is not warranted that the information contained in this report are in every respect accurate or complete.

For the sake of clarity and brevity, Women's Council uses the term "women" throughout this factsheet. However, we recognize and include all birthing people, especially traditionally marginalized groups such as gender nonconforming people, nonbinary people, and transgender people.

Questions or concerns? Contact the Women's Council at womenscouncil@wisconsin.gov.

11111

^{*}This is not intended to be an exhaustive list.